# Bifacial Mono PERC 385W Module LS-HM660BG-360-385

### Introduction

Mono

This time-tested legacy module series has been proven to be one of the powerful and most reliable products offered by LS Solar and the most popular choice by PV system installers and customers around world.

I fallen

123



M busbar solar cell design



Low cost



Anti-PID

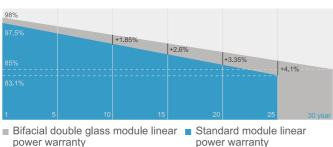


).45% Annual Degradatior Over 30 years

Highly reliable due to strict quality control

### **Superior Warranty**

- 12-year product warranty
- 30-year linear power output warranty



## **Comprehensive Certificates**

- IEC 61215, IEC 61730, IEC TS 62804, IEC 61701, IEC 62716, IEC 60068-2-68
- ISO 9001: 2015 Quality management systems
- ISO 14001: 2015 Environmental management systems
- OHSAS 18001: 2007 Occupational health and safety management systems
- IEC TS 62941: 2016 Terrestrial photovoltaic (PV) modules Guidelines for increased confidence in PV module design qualification and type approval

CE


# LUSTER SOLAR

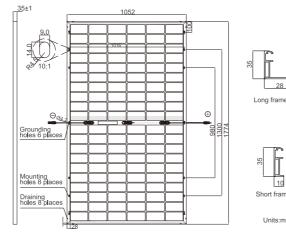
www.lustersolar.com Specificantions subject to technical changes and tests. Luster Solar reserves the right of final interpretation.



# LUSTER SOLAR

### **MECHANICAL DIAGRAMS**





**SPECIFICATIONS** 

Cell	Mono
Weight	23.0kg±3%
Dimensions	1774±2mm×1052±2mm×35±1mm
Cable Cross Section Size	4mm <sup>2</sup> (IEC), 12 AWG(UL)
No. of cells	120(6×20)
Junction Box	IP68, 3 diodes
Connector	MC4 Compatible
Cable Length (Including Connector) L	Portrait:300mm(+)/400mm(-); andscape:1000mm(+)/1000mm(-)
Packaging Configuration	30pcs/Pallet, 720pcs/40ft Container
Front Glass/Back Glass	2.0mm/2.0mm

Remark: customized frame color and cable length available upon request

ELECTRICAL PARAMETERS AT STC									
ТҮРЕ	LS-HM660BG -360	LS-HM660BG -365	LS-HM660BG -370	LS-HM660BG -375	LS-HM660BG -380	LS-HM660BG -385			
Rated Maximum Power(Pmax) [W]	360	365	370	375	380	385			
Open Circuit Voltage(Voc) [V]	40.88	41.05	41.21	41.37	41.52	41.68			
Maximum Power Voltage(Vmp) [V]	33.43	33.74	33.98	34.25	34.52	34.82			
Short Circuit Current(Isc) [A]	11.30	11.35	11.41	11.47	11.53	11.58			
Maximum Power Current(Imp) [A]	10.77	10.82	10.89	10.95	11.01	11.06			
Module Efficiency [%]	19.3	19.6	19.8	20.1	20.4	20.6			
Power Tolerance			0~+5W						
Temperature Coefficient of $Isc(\alpha\_Isc)$	+0.044%/°C								
Temperature Coefficient of $Voc(\beta_Voc)$			-0.272%/°C						
Temperature Coefficient of Pmax(Y_Pmp)			-0.354%/°C						
STC	Irradiance 1000W/m <sup>2</sup> , cell temperature 25°C, AM1.5G								

10

Units:mm

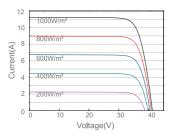
Remark: Electrical data in this catalog do not refer to a single module and they are not part of the offer. They only serve for comparison among different module types.

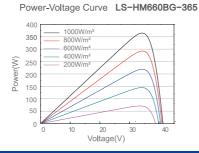
ELECTRICAL CHARACTERISTICS WITH DIFFERENT REAR SIDE POWER GAIN(REFERENCE TO 370W FRONT)					OPERATING CONDITIONS		
Backside Power Gain	5%	10%	15%	20%	25%	Maximum System Voltage	1500V DC
Rated Max Power(Pmax) [W]	389	407	426	444	463	Operating Temperature	-40°C~+85°C
Open Circuit Voltage(Voc) [V]	40.68	40.68	40.68	40.78	40.78	Maximum Series Fuse Rating	25A
Max Power Voltage(Vmp) [V]	34.20	34.20	34.20	34.30	34.30	Maximum Static Load,Front Maximum Static Load,Back	5400Pa(112 lb/ft²) 2400Pa(50 lb/ft²)
Short Circuit Current(Isc) [A]	11.98	12.55	13.12	13.69	14.26	NOCT	45±2°C
Max Power Current(Imp) [A]	11.36	11.90	12.44	12.94	13.48	Bifaciality*	70%±10%
						Fire Performance	UL Type 29

\*Bifaciality=Pmax,rear/Rated Pmax,front

#### **CHARACTERISTICS**

#### Current-Voltage Curve LS-HM660BG-365





Current-Voltage Curve LS-HM660BG-365

