

= j'inter

## Introduction

This time-tested legacy module series has been proven to be one of the powerful and most reliable products offered by LS Solar and the most popular choice by PV system installers and customers around world.



PID

M busbar solar cell design



E

Low cost

Highly reliable due to strict quality control

### **Superior Warranty**

• 12-year product warranty

Anti-PID

• 25-year linear power output warranty



# **Comprehensive Certificates**

- IEC 61215, IEC 61730, IEC TS 62804, IEC 61701, IEC 62716, IEC 60068-2-68
- ISO 9001: 2015 Quality management systems
- ISO 14001: 2015 Environmental management systems
- OHSAS 18001: 2007 Occupational health and safety management systems
- IEC TS 62941: 2016 Terrestrial photovoltaic (PV) modules Guidelines for increased confidence in PV module design qualification and type approval

CE

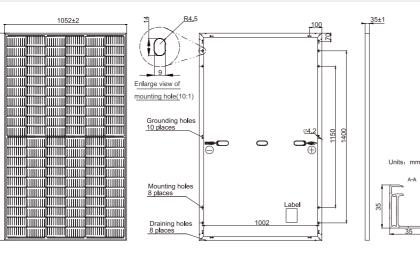
# LUSTER SOLAR

www.lustersolar.com Specificantions subject to technical changes and tests. Luster Solar reserves the right of final interpretation.



# LUSTER SOLAR

### **MECHANICAL DIAGRAMS**



Remark: customized frame color and cable length available upon request

#### **SPECIFICATIONS**

Cell	Mono
Weight	20.5kg±3%
Dimensions	1769±2mm×1052±2mm×35±1mm
Cable Cross Section Size	e 4mm <sup>2</sup> (IEC) ,12 AWG(UL)
No. of cells	120(6×20)
Junction Box	IP68, 3 diodes
Connector	MC4 Compatible
Cable Length (Including Connector)	Portrait:300mm(+)/400mm(-); Landscape:1000mm(+)/1000mm(-)
Packaging Configuration	31pcs/Pallet 806pcs/40ft Container

#### **ELECTRICAL PARAMETERS AT STC** LS-HM660 LS-HM660 LS-HM660 LS-HM660 LS-HM660 LS-HM660 TYPE -365 -370 -375 -380 -385 -390 365 370 375 380 385 390 Rated Maximum Power(Pmax) [W] 41.45 41.78 Open Circuit Voltage(Voc) [V] 41.13 41.30 41.62 41.94 Maximum Power Voltage(Vmp) [V] 33.96 34.23 34.50 34.77 35.04 35.33 11.30 11.35 11.41 11.47 11.53 11.58 Short Circuit Current(Isc) [A] 10.75 10.87 10.93 10.99 10.81 Maximum Power Current(Imp) [A] 11.04 19.6 19.9 20.2 20.4 20.7 21.0 Module Efficiency [%] Power Tolerance 0~+5W Temperature Coefficient of Isc(a\_Isc) +0.044%/°C -0.272%/°C Temperature Coefficient of $Voc(\beta_Voc)$ Temperature Coefficient of Pmax(y Pmp) -0.350%/°C STC Irradiance 1000W/m², cell temperature 25°C, AM1.5G

Remark: Electrical data in this catalog do not refer to a single module and they are not part of the offer. They only serve for comparison among different module types.

#### **ELECTRICAL PARAMETERS AT NOCT**

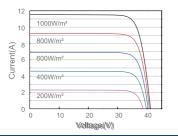
ТҮРЕ	LS-HM660 -365	LS-HM660 -370	LS-HM660 -375	LS-HM660 -380	LS-HM660 -385	LS-HM660 -390	
Rated Max Power(Pmax) [W]	276	280	284	287	291	295	
Open Circuit Voltage(Voc) [V]	38.41	38.65	38.89	39.14	39.38	39.63	
Max Power Voltage(Vmp) [V]	32.05	32.30	32.55	32.72	32.96	33.20	
Short Circuit Current(Isc) [A]	9.15	9.20	9.25	9.30	9.35	9.40	
Max Power Current(Imp) [A]	8.61	8.66	8.71	8.78	8.83	8.88	
NOCT	Irradiance 800W/m², ambient temperature 20°C, wind speed 1m/s, AM1.5G						

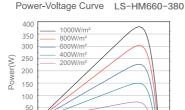
#### **OPERATING CONDITIONS**

Maximum System Voltage	1000V/1500V DC
Operating Temperature	-40°C~+85°C
Maximum Series Fuse Rating	20A
Maximum Static Load, Front	5400Pa (112 lb/ft²)
Maximum Static Load, Back	2400Pa (50 lb/ft²)
NOCT	45±2°C
Safety Class	Class II
Fire Performance	UL Type 1

#### **CHARACTERISTICS**







20

Voltage(V)

30

40

0 0

10

Current-Voltage Curve LS-HM660-380

